

# TANA H SERIES LANDFILL COMPACTOR \$15555 [15555]

# H555eco / H555 TANA Landfill Compactor

### **GENERAL INFORMATION**

Weight	52,900 - 55,100 kg / 52,700 - 54,900 kg	
Total length	9,510 mm	
Total width	4,950 mm	
Total height	4,410 mm	
Wheel base	4,060 mm	
Ground clearance	840 mm	
Length without dozer blade	7,460 mm	
Width without dozer blade	4,390 mm	
Inside turning radius	3,310 mm	
Driving speed ranges	0-4 km/h / 0-10 km/h	
Maximum crushing force	269 l 269 kN	

### **COMPACTION DRUMS**

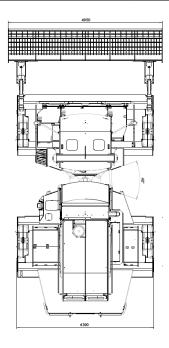
Uniform full-width drums with forged crushing teeth made of wear resistant steel. Adjustable, forged wear-resistant steel scraper bars on both sides of the drums. Adjustable, wear resistant steel wire cutters in the ends of drums.

Crushing/compaction width, front drum	3 800 mm
Crushing/compaction width, rear drum	3 800 mm
Diameter including crushing teeth	1 620 mm
Height of crushing teeth	200 mm
Number of crushing teeth, pcs (front+rear)	110 + 110pcs
Number of scraper bars	20 + 20 pcs
Number of wire cutters	4 + 4 pcs

### **DOZER BLADE**

The dozer blade is operated with two hydraulic cylinders and equipped with two arms. Arm joints are with hardened pins and spherical bearings.

Width	4 950 mm
Height	2 350 mm
Movement above ground level	1 290 mm
Movement below ground level	150 mm



### ENGINE

#### Cummins X15-C535

- Turbo charged, 6 cylinders in line, water-cooled, after-cooled, four-stroke diesel engine
- H555 fulfills Tier 3, EU Stage IIIA non-road emission certificates, H555eco fulfills Tier 4 final, EU Stage V nonroad emission certificate

Maximum power	580 BHP(433kW)@1800 RPM
Maximum torque	2644 Nm(1950lb-ft)@1400 RPM
Power rating	535 BHP(399kW)@2100 RPM

### **Engine equipment**

- Dry type air cleaner with replaceable primary and safety element
- Service indicator
- Fuel filter and water separator 1 pc
- Oil filter 1 pc
- Radiator + separate charge air cooler
- Starter motor 24V
- Alternator 24V, 110 A

### FRAME

The frame is constructed of two modular drum frames connected together with a longitudinal upper frame. The drum frame acts as a shell around the drum, which helps to prevent waste raising to the upper parts of the machine from below.

The upper frame is equipped with center point articulated steering operated with two hydraulic cylinders.

- Articulation links are equipped with hardened pins and spherical steel bearings
- The angle of articulation to the left or right is 40 degrees

### SERVICE PLATFORMS AND PROTECTION

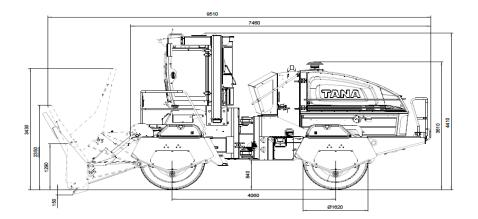
Service platforms and steps are equipped with banisters and anti-slide surface. Engine and powerpack are protected with lockable hood (bonnet). Opening of hood is made easier by using wind hooks.

### VANDALISM PROTECTION

- Lockable cabin, engine compartment and fuel tank filling cap
- Electronic key for ignition

### **TANA PROTRACK®**

- Offers on-line information
- Monthly operational reports
- GPS available



### **CABIN AND CONTROLS**

### Equipment

- Pressurized, heat and sound insulated cabin with cabin lights
- Insulation materials in accordance with ISO 3795
- Laminated safety glass windows
- Socket for mobile phone charger, radio with CD/MP3 player
   Front and reconviside biold intermittent winers and weekers
- Front and rear windshield intermittent wipers and washers, sun cover in front
- Heater and A/C unit
- Emergency exit, lockable door, shelf and lockers, external rear view mirrors, inside mirror
- Replaceable cabin air filters:
- pre-filter, grade EU4
- micro filter, grade EU11
- active carbon filter
- recirculation air filter, grade EU11

### Gauges included in TANA Control System (TCS)

- Engine oil pressure, engine intake air temperature, engine oil and hydraulic oil temperatures, engine coolant temperature
- Final drive gearbox temperatures
- $\bullet$  Fuel and DEF fluid (AdBlue  $^{\circ}$ ) levels, total fuel consumption
- Voltage, tachometer, boost pressure, engine working hours
  Engine load rate



### Controls

- Transmission and parking brake on/off
- Traction control
- Emergency stop
- Start/Stop switch: power on/off, start/stop
- Heater and air conditioning, cabin temperature control
- Windshield wipers and washers
- HeadlightsAdditional lights
- Windshield wipers and washers

#### Joystick controls integrated in arm-rests

- Return to neutral position automatically when released and all related movements will stop
- Left hand joystick for control of driving speed and direction as well as control of optional bucket/accessory control, speed range selection by pressing a button, horn
- Right hand joystick for control of steering and dozer blade

### System warnings in TCS

(indicator light, acoustic warning and alarm log)

Engine over speed

- Hydraulic oil temperature (both high and low)
- Low hydraulic oil level
- High hydraulic oil contamination
- Fuel level
- Gear box temperature (both high and low)
- Hydraulic oil return line filter clogging
- Charge pressure filter contamination
- Low charge pressure
- Voltage (both high and low)
- In addition to above all the alarms from the diesel engine control module (including low engine oil pressure, high coolant temperature, etc).

**High resolution** 

color touch screen

for easy operation.

### ROPS / FOPS

- Integrated in cabin structure
- ROPS in accordance with ISO 3471:2008
- FOPS in accordance with ISO 3449:2005

## Spaceous cabin with excellent visibility for operational safety & efficiency.

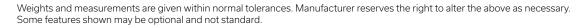


### **TANA Control System** User Interface

The TANA Control System (TCS) has a user interface that further improves driving and operating the machine. The menu is clear and easy to use, and it provides quick views to the key instruments, such as speed, rpm and engine load. The user interface features a graphical touchscreen and offers comprehensive adjustment and diagnostic options, as well as the ability to define shortcut buttons.

### **Adjustment options**

- Air conditioning
- Drive mode (SMART POWER)
- Steering ratioo Left-hand or right-hand steering
- Idle speed (can be raised to further improve heating in cold conditions)
- Clock display mode
- Screen brightness
- Units of measurement
- Language options



# H555eco / H555 TANA Landfill Compactor

### **POWER TRANSMISSION**

- Closed circuit, hydrostatic transmission
- Separate systems for both drums
- Two driving speed ranges
- Control of driving speed and direction with one lever
- Stepless speed control

### Pumps

- One tandem pump arrangement
- Variable displacement axial piston pumps with electrical proportional control

### Motors

Four variable displacement plug-in motors

### **Cooling of hydraulic system**

- Air-operated oil cooler
- Removable air filtration screen

### Hydraulic oil filtration

- Return line filter and two charge pressure filters
- Hydraulic oil filling filter

### Final drive gearboxes

- Transmits hydraulic output to the drums
- Three-stage planetary gearboxes (4 pcs)
- Integrated hydraulic oil pressure released
- multiplate parking brakeSplash lubrication system

### BRAKES

- Service brakes: hydrostatic transmission acts as service brakes, separate circuits for both drums
- Parking/emergency brakes: hydraulic oil-released, spring-actuated multi-plate parking brake integrated in planetary gearboxes

### **AUXILIARY HYDRAULICS**

Open circuit system with electro-hydraulic load sensing (LS) control

### Pump

Variable displacement axial piston pump

### Directional control valve

Electro-hydraulic proportional control

### **HYDRAULIC OIL TANK**

The hydraulic oil tank is located inside the engine hood

- Electrical filling pump with automatic stop function, separate filter in oil filling connection
- Oil level sensor with alarm
- Breather filter

### **FUEL TANK**

Tank (capacity 655 I) is located inside the upper frame under the operator cabin

- Lockable filling cap
- Service hatch
- Suction strainer
- Drain valve
- Level sensor with alarm

### **ELECTRICAL EQUIPMENT**

- 24 VDC system
- Batteries 12 V, ≥170 Ah, 2 pcs
- LED lights: front and rear light bars on the cabin roof, in addition at rear separate lights (2 pcs)
- Horn
- Socket for hand light in engine compartment
- Back-up alarm, main circuit breaker, voltage reducer for radio

### **TANA ProTrack®**

### State of the art information management system

### Maximum uptime

- Remote access for quicker and more accurate trouble shooting by the distributor and TANA technical support
- Critical alarm notifications to several receivers by e-mail
- Reminders for scheduled maintenance to several receivers by e-mail

### Accuracy to cost follow-up through

TANA ProTrack<sup>®</sup> reports (additional option)

• Monthly operational reports to given e-mails on e.g. working hours, fuel consumption, work load...



### For more information, contact your local Tana distributor



Tana Oy P.O. Box 160, Schaumanin puistotie 1 FI-40101 Jyväskylä, FINLAND